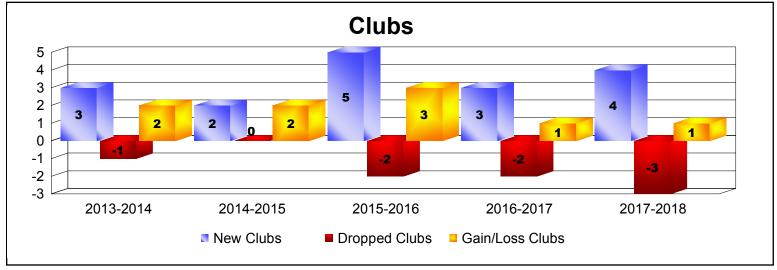
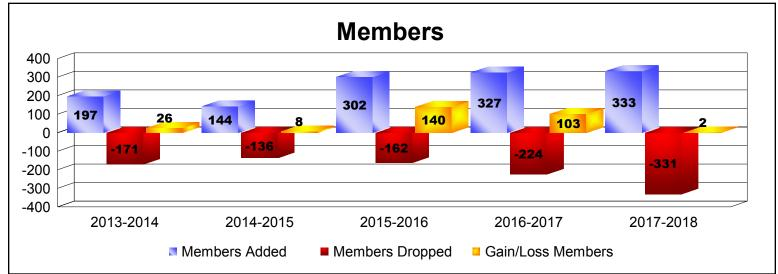
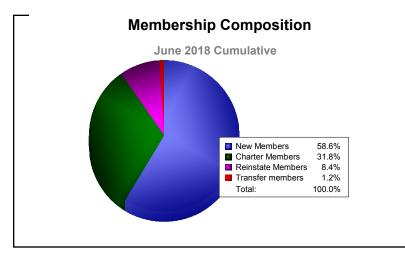
District B 1

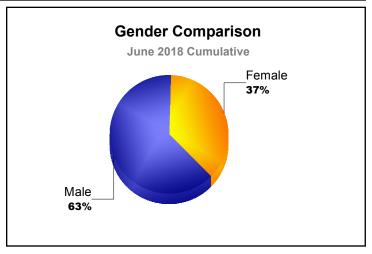
As of June 2018 Cumulative

Year	New Clubs	Dropped Clubs	Gain/ Loss Clubs	New Members	Charter Members	Reinstate Members	Transfer Members	Total Member Added	Total Members Dropped	Gain/ Loss Members
2013-2014	3	-1	2	78	85	33	1	197	-171	26
2014-2015	2	0	2	89	44	5	6	144	-136	8
2015-2016	5	-2	3	182	113	4	3	302	-162	140
2016-2017	3	-2	1	215	87	24	1	327	-224	103
2017-2018	4	-3	1	195	106	28	4	333	-331	2
Average	3	-2	2	152	87	19	3	261	-205	56









MBR0065 Page 1 of 1 8/27/2018 9:27:38AM